

MarketWatch | Refined Products

Tuesday, December 26, 2023

Market Commentary

Recap: On Friday, the oil market remained steady ahead of the long Christmas holiday weekend as the market remained supported by the concerns over the situation in the Middle East following the Houthi attacks on ships in the Red Sea. The market traded higher in overnight trading and continued on its upward trend as it rallied to a high of \$74.98 by midmorning. The market was also supported by the inflation data coming in lower than expected, increasing optimism that the U.S. Federal Reserve would lower interest rates next year. However, the market erased its gains and sold off to a low of \$73.39 as traders took some profits ahead of the holiday weekend. The market later settled in a tight trading range as the trading session approached the close. The February WTI contract ended the session down 33 cents at \$73.56, while the February Brent contract settled down 32 cents at \$79.07. The product markets ended slightly lower, with the heating oil market settling down 3.56 cents at \$2.6612 and the RB market settling down 2.84 cents at \$2.1301.

Technical Analysis: The oil market on Tuesday will be driven by any further developments over the long holiday weekend. The market remains in its downward trend channel and is seen remaining mostly range bound barring any major development. The crude market is seen finding resistance at its high of \$74.98, \$75.37 to \$75.41, followed by more distant resistance at \$76.81 and \$79.67. Meanwhile, support is seen at \$73.39, \$72.44, \$72.14, \$71.68, \$70.99 and \$70.80. Further support is seen at \$70.64, \$69.82 and \$67.98.

Fundamental News: LSEG tracking showed that diesel imports set to arrive in Europe in December so far have reached 5 million tons, compared with 4.4 million tons in November.

According to the Iraqi News Agency, Iraq's oil ministry spokesman Asim Jihad affirmed Iraq's support for the OPEC+ agreement and its commitment to voluntary oil cuts. He added that Iraq's decision comes within the framework of joint efforts to achieve a stable and balanced oil market.

Shipping companies sailing around the Cape of Good Hope to avoid Houthi attacks on the Red Sea face tough choices over where to refuel and restock, as African ports struggle with red tape, congestion and poor facilities. Hundreds of large vessels are rerouting around the southern tip of Africa, a longer route adding 10-14 days of travel, to escape drone and missile attacks by Yemeni Houthis. The attacks by Iranian-backed militants have disrupted international trade through the Suez Canal, the shortest shipping route between Europe and Asia, which accounts for about a sixth of global traffic. Shippers said rough weather with high seas, common at the 'Cape of Storms' as well as the cyclone -prone Mozambique Channel, mean ships could burn through their fuel quicker, making refueling services crucial. Analysts say that in anticipation of more marine fuel being needed, imports are expected to rise to around 230 kilotons in December. Younes Azzouzi, market analyst at data and analytics specialist Kpler, said "South Africa is expecting a record high of fuel oil imports for December," because of demand for refueling linked to the Houthi crisis.

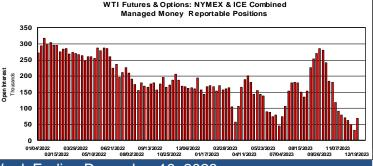
IIR Energy reported that U.S. oil refiners are expected to shut in 14,000 bpd of capacity in the week ending December 22nd after operating at full capacity in the previous week. Offline capacity is expected to fall to 10,000 bpd in the week ending January 5, 2024.

Early Market Call - as of 8:15 AM EDT WTI - February \$74.74, up \$1.18 RBOB - January \$2.1649, up 3.48 cents HO - January \$2.7050, up 4.38 cents

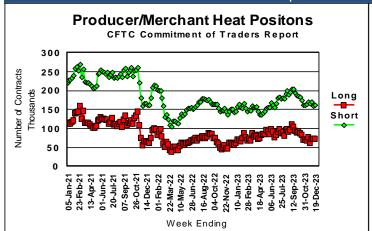
AIR NIMEX FIND DEMERICING					
		ULSD (HO)	Prior Settle	Change In	
Month		Close	Change	One Week	
Dec-23		2.6612	-0.0356	0.0404	
Jan-24		2.6358	-0.0344	0.0387	
Feb-24		2.5953	-0.0325	0.0361	
Mar-24		2.5474	-0.0298	0.0338	
Apr-24		2.5096	-0.0282	0.0275	
May-24		2.4823	-0.0269	0.0208	
Jun-24		2.4731	-0.0276	0.0152	
Jul-24		2.4697	-0.0282	0.0118	
Aug-24		2.4725	-0.0285	0.0106	
Sep-24		2.4752	-0.0285	0.0095	
Oct-24		2.4724	-0.0282	0.0079	
Nov-24		2.4643	-0.0282	0.0060	
Dec-24		2.4566	-0.0282	0.0042	
Jan-25		2.4475	-0.0279	0.0023	
Feb-25		2.4346	-0.0278	-0.0008	
Mar-25		2.4160	-0.0278	-0.0035	
Apr-25		2.4026	-0.0278	-0.0066	
Sprague HeatCurve October 2024-April 2025 \$2.4524					
	Close			Change	
Crude - WTI	Feb Brent-	\$73.560	0	-\$0.3300	
	M/TI Concord		-	* *****	

		CIUSE	Change		
Crude - WTI	Feb Brent-	\$73.5600	-\$0.3300		
Crude - Brent	WTI Spread	\$79.0700	-\$0.3200		
Natural Gas	\$5.51	\$2.6100	\$0.0380		
Gasoline		\$2.1301	-\$0.0284		

EIA Working Gas Storage Report

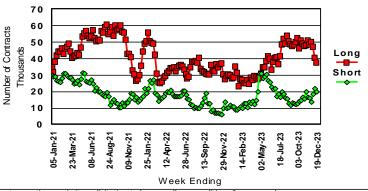


Commitment of Traders Report for the Week Ending December 19, 2023



Managed Money Heat Positons

CFTC Commitment of Traders Report



This market update is provided for information purposes only and is not intended as advice on any transaction nor is it a solicitation to buy or sell commodities. Sprague makes no representations or warranties with respect to the contents of such news, including, without limitation, its accuracy and completeness, and Sprague shall not be responsible for the consequence or reliance upon any opinions, statements, projections and analyses presented herein or for any omission or error in fact.

All NYMEX | Prior Settlements